Employee Acceptance Decision Support System Using The Smart Method (Case Study on Association of The Indonesian Electrical and Mechanical Contractors Samarinda City)

Aldy Septian Derry STMIK Widya Cipta Dharma, Samarinda, 75123, Indonesia aldisept022@gmail.com * Corresponding author Bartholomius Harpad iD STMIK Widya Cipta Dharma, Samarinda, 75123, Indonesia amelia@wicida.ac.id Yunita iD STMIK Widya Cipta Dharma, Samarinda, 75123, Indonesia yunita@wicida.ac.id

Received: 2021-03-03; Revised: 2021-04-12; Accepted: 2021-04-30; Published: 2021-06-01

Abstract- Decision Support System (DSS) is a system that can assist someone in making accurate and targeted decisions. Many problems can be solved by using SPK, one of which is the acceptance of employees at the Gaklimdo Samarinda Association using the SMART (Simple Multi Attribute Rating Technique) method. The purpose of this research is to produce a Decision Support System for Employee Admission Using the SMART Method (Case Study of the Gaklimdo Association of Samarinda City) with the hope that the selection of employees will be carried out objectively. By using the PHP programming language and the database used is MySql. In this study, the data collection techniques used were literature study, observation and interviews. The result of this research is the creation of a decision support system to make employee decisions that are accepted, and not accepted as employees. Users can input prospective employee data, criteria data and sub-criteria data. Then the system will look for a solution using the SMART (Simple Multi Attribute Rating Technique) method. After the decision is obtained, the system will display the decision.

Keywords- Decision Support System, Employee Admission, SMART

I. INTRODUCTION

Labor or employees are one of the determining factors for the success of a company, qualified employees will make it easier for the company to manage its activities so that the goals set can be achieved. To obtain a qualified workforce is by selecting or selecting prospective workers. The main purpose of the selection process is to find the right person for a certain position, so that that person is able to work optimally and can stay in the company for a long time. (Arief, 2011; Chafffey, 2011).

The Association of Indonesian Electrical and Mechanical Contractors Association (GAKLIMDO) Samarinda is one of the associations established in 2014 which aims to issue certificates including Business Entity Certificate (SBU) Certificate of Expertise (SKA) and Certificate of Skills (SKT) in fulfilling auction requirements. especially in the field of construction services. The selection process for recruiting employees at the Gaklimdo Association at this time still uses the conventional method, where all prospective employee data is only stored in the form of files or written documents, this results in the processing of prospective employee data taking a long time, mistakes often occur so that many prospective employees or applicants who do not meet the criteria or needs of the company can be accepted to work in the company.

Decision Support System (DSS) or Decision Support System (DSS) is a system that is able to provide problemsolving and communication capabilities for problems with semi-structured and unstructured conditions. This system is used to assist decision making in semistructured and unstructured situations, where no one knows exactly how decisions should be made.

The existence of this Decision Support System (DSS) is very beneficial for many people. One example in the Gaklimdo Association, in this case it is still inadequate in making specific decisions to solve problems, especially for hiring employees, therefore the Decision Support System (DSS) is one of the sufficient components in the Information System to be made as a way to fulfill needs.

The model used in the employee recruitment decision support system is the SMART method, the SMART method is chosen because the calculation is simpler so that there is no need for complex mathematical calculations with a strong mathematical understanding. (Novianti, 2016) Therefore, the researcher took the title "Support System Employee Admission Decisions Using the SMART Method (Case Study of the Association of Joint Contractors and Mechanics (GAKLIMDO) Samarinda City) ".

II. LITERATURE REVIEW

A. System

The system is defined as a set of interrelated and interconnected procedures to carry out a task together.

TEPIAN Vol. 2 No. 2 (June 2021) p-ISSN 2721-5350 e-ISSN 2721-5369

Derry, A. S., Harpad, B., & Yunita, Y. (2021). Employee Acceptance Decision Support System Using The Smart Method (Case Study on Association of The Indonesian Electrical and Mechanical Contractors Samarinda City). TEPIAN, 2(2). https://doi.org/10.51967/tepian.v2i2.357

Broadly speaking, an information system consists of three main components. The three components include software, hardware, and brainware that are interrelated with each other (Pratama, 2014; Jayan, 2010).

The system is a network of procedures created according to an integrated pattern to carry out the main activities of the company, while the procedure is a sequence of clerical activities, usually involving several people in one or more departments that are designed to ensure uniform handling of corporate transactions that occur repeatedly. (Ichwan, 2011; Prasetio, 2012).

There are two basic groups of approaches in defining the system, namely those based on the approach to the procedure and those based on the component approach.

1. System Approach and Procedure

A system is a network and procedures that are interrelated and work together to do a job or solve a particular problem.

2. System Approach and Its Components

A system is a collection of several elements that interact regularly to form a totality to solve a particular problem (Mulyadi, 2010).

B. Decision Support System

Decision support systems are systems that produce specific information aimed at a problem that must be solved by managers at various levels. (Quadir & Farooq, 2010)

A decision support system is also a computer-based information system that produces various alternative decisions to assist management in dealing with various structured problems using data or models.

Decision support system (DSS) supported by a computerbased information system can help someone improve their performance in decision makers (Rosa & Shalahuddin, 2014). A manager in a company can solve semi-structured problems, so managers and computers must work together as a problem-solving team in solving problems that are in a semi-structured area (Pratiwi, 2016; Ladjamudin, & Al 2013).

When modeling in DSS development, the following steps are taken:

1. Feasibility Study (Intelligence)

In this step, goals are determined and procedure searches are carried out, data collection, problem identification, problem ownership identification, problem classification, and finally a problem statement is formed.

2. Design (Design)

At this stage, the model to be used and the criteria will be formulated. After that, look for an alternative model that can solve these problems. The next step is to predict the possible outcomes. Then the model variables are determined (Madcom, 2016).

3. Election (Choice)

After the design stage various alternative models and their variables were determined. At this stage, the model selection will be carried out, including the solution to the model. Furthermore, a sensitivity analysis was carried out, namely by replacing several variables. (Kadir, 2011; Madcoms, 2010).

4. Create a DSS

After determining the model, the following implements it in the DSS application.

Judging from the level of technology, DSS is divided into 3, namely:

- 1) Specific Decision Support System (DSS). Aims to help solve a problem with certain characteristics.
- Decision Support System (SPK) Generators. A special software used to build and develop DSS. The SPK generator will make it easier for designers to build specific SPKs.
- 3) Decision Support System Equipment (DSS). In the form of software and hardware that is used or supports the construction of specific SPK and SPK generators (Pratama, 2014; Purbadian, 2016).

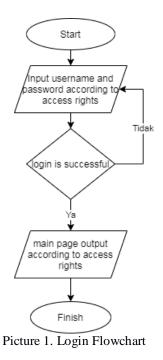
Based on the level of support, the DSS is divided into 6, namely:

- 1) Retrieve Information Elements. This is the lowest support that a DSS can provide, namely in the form of selective access to information.
- 2) Analyze Entire File. In this stage, managers are given access to view and analyze a complete file.
- 3) Prepare Reports from Multiple Files. This kind of support tends to be needed since managers deal with many activities with one particular moment.
- 4) Estimate Decision Consequences. In this stage, it is possible for managers to see the impact of every possible decision.
- 5) Propose Decision. Support at this stage is a bit more advanced. An alternative decision can be presented before the manager for consideration.
- 6) Make Decision. This is the kind of support one would expect from a DSS. This stage provides a decision that is just waiting for the legitimacy of the manager to run.

III. RESEARCH METHODS

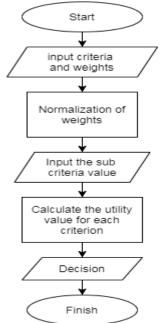
A. Login Flowchart

The login flowchart starts by entering the username and password if the login is not successful, then reentering the username and password if successful then going to the main page, can be seen in Picture 1. Derry, A. S., Harpad, B., & Yunita, Y. (2021). Employee Acceptance Decision Support System Using The Smart Method (Case Study on Association of The Indonesian Electrical and Mechanical Contractors Samarinda City). TEPIAN, 2(2). https://doi.org/10.51967/tepian.v2i2.357



B. Flowchart Calculation of the SMART Method

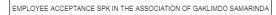
The calculation flowchart of the SMART method, begins with the input of criteria and weights, then processed in the normalization of weights, then input the sub-criteria value, then calculates the utility value of each sub-criterion and calculates the final value, then outputs the results of the decision, and finished (Pranatha, 2019). Can be seen in Picture 2.

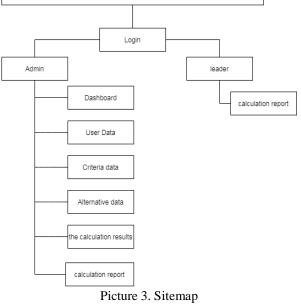


Picture 2. Flowchart of SMART Method Calculation

C. Sitemap

Sitemap of the decision support system for hiring employees at the Gaklimdo Association in Samarinda City. There are two access rights, namely admin containing Dashboard, Admin Data, Criteria Data, Alternative Data, Calculation Results, and Calculation Reports, while the Leader contains Calculation Reports. Can be seen in Picture 3.





D. Database Design

The database design required for the Employee Admission Decision Support System Using the SMART Method (Case Study of the Gaklimdo Association in Samarinda City) is as follows:

1. Criteria Table

The criteria table can be seen in Table 1.

Tabla	1	Criteria	Tabla
Table	1.	Unterna	Table

	14010 11 0		uoie
Field Name	Туре	Size	Description
id *	Integer	11	Criterion id
name	Varchar	30	Criteria name
weight	Double	-	Criteria weights

2. Table Sub Criteria

The sub-criteria table can be seen in Table 2.

Table	Table 2. Sub Criteria Table				
Field Name	Туре	Size	Description		
id *	Integer	11	Sub criteria id		
criteria_id	Integer	11	Criterion id		
name	Varchar	30	Criteria name		
utility	Double	-	Utility value		

3. Criteria Alternative Table

The alternative criteria table can be seen in Table 3.

Table 3. Criteria Alternative Table

	dole 5. efficien		
Field Name	Туре	Size	Description
id *	Integer	11	Alternative id criteria
alternative_id	Integer	11	Alternative id
criteria_id	Integer	11	Criterion id
sub_kriteria_id	Integer	11	Sub Criteria Id

TEPIAN Vol. 2 No. 2 (June 2021) p-ISSN 2721-5350 e-ISSN 2721-5369

Derry, A. S., Harpad, B., & Yunita, Y. (2021). Employee Acceptance Decision Support System Using The Smart Method (Case Study on Association of The Indonesian Electrical and Mechanical Contractors Samarinda City). TEPIAN, 2(2). https://doi.org/10.51967/tepian.v2i2.357

4. User Table

The user table can be seen in Table 4.

	Table 4.	User Tabl	le
Field Name	Туре	Size	Description
id *	Integer	11	User Id
name	Varchar	30	User Name
username	Varchar	30	Username User
password	Varchar	40	User Password

5. Alternative Tables

An alternative table can be seen in Table 5.

Table 5. Incoming Goods Details Table

Field Name	Туре	Size	Description
id *	Integer	11	Alternative id
name	Varchar	30	Alternative name
hp	Varchar	15	Alternative mobile number
address	Varchar	50	Alternative Address

IV. RESULTS AND DISCUSSION

A. Login page

The admin login page is a page for admins to enter the admin back-end page by entering the correct username and password then clicking the login button. Can be seen in Picture 4

۹	5pksmart	
ADMIN Administrator	Deshboard	
Coshboard	Dashboard Halaman (Itama Aplikasi	
MENU UTAMA Dota kriteria Oota Atematol Del Hasil Perhtungan Loporan Perhtungan	Selamat Datang di Satem Pendukung Keputusan SAMAT (Simple Multi Antroba Intrang Technique) Sistem dibau untuk mempermudah Anda dalam mengambil suatu Keputusan.	
	1944/1 # 2012	Design with

Picture 5. Dashboard page

C. User Data page

The User Data page is a page for admins to manage user data, as for the buttons available in the admin management page as follows:

- The plus button is used to add user data. 1.
- The edit button functions to change the user data 2. that you want to change.
- The delete button functions to delete user data 3. that you want to delete.

Can be seen in Picture 6.



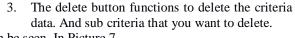
Picture 6. User Data page

	D. Criteria Data page
	The criteria data page is a page for admins to
	manage criteria data. The buttons available on the criteria
	data page are as follows:
	1. The add criteria button is used to add .data
	criteria and sub criteria.
	2. The edit button functions to change the criteria
Picture 4. Login page	data and .sub criteria that you want to change.

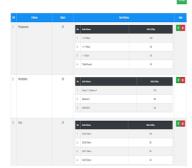
Picture 4. Login page

B. Admin Dashboard page

The admin dashboard page is the admin start page for managing the system (Wibowo, 2011). There are several menus including: User Data menu, Criteria Data, Alternative Data, Calculation Results and Calculation Reports. Can be seen in Picture 5 ..



Can be seen. In Picture 7.



Picture 7. Criteria Data page

TEPIAN Vol. 2 No. 2 (June 2021) p-ISSN 2721-5350 e-ISSN 2721-5369

Derry, A. S., Harpad, B., & Yunita, Y. (2021). Employee Acceptance Decision Support System Using The Smart Method (Case Study on Association of The Indonesian Electrical and Mechanical Contractors Samarinda City). TEPIAN, 2(2). https://doi.org/10.51967/tepian.v2i2.357

E. Alternative Data Pages

Alternative data view is a page for admins to manage alternative data. Can be seen in Picture 8.

NO	NIK	Nama	Agama	HP	Alamat	Aksi
1	640204140196004	Nur	Islam	081253104885	Tani Makmur RT. 010 Kec. Anggana	8
2	6472061412000006	Pandi	Islam	081347551731	Desa Teluk Dalam No. 184 RT. 02 Kec. Tenggarong Sebrang	8
3	6472026709980007	Hanna	Islam	082353275419	Jl. KH. Harun Nafsi RT.026 Kec. Loa Janan Ilir	8
4	6472050409970004	Aldy	Islam	081347334746	Perum Jayu Manis Blok A 10 RT.007	8
5	647202656171888	Siti Qomariah	Islam	081321212323	Jl. M. Yamin No.25	2

Picture 8. Alternative Data page

F. Calculation Results page

The calculation results page is a page for admins to view the value and results of calculations using the SMART method (Nawawi, 2011). The stages on the calculation results page are as follows:

- 1. Display Criteria and Sub Criteria
 - Display criteria and sub criteria can be seen in Picture 9.

Kitaria & Sak Kitaria				
ю	the	54 Min		
1	Pengalattan	+ += 2 Yihan + += 1 Tahan + Childran + Taban		
2	Pendidian	Stab 1 / Djobra 4 Djobra 3 Sink/SkA		
3	Usia	 28-25 Tahun 28-23 Tahun 28-20 Tahun 28-20 Tahun 30-35 Tahun 		

Picture 9. Display Criteria and Sub Criteria

2. Display Criteria Weights and Normalized Criteria Weights.

Display of criteria weight and normalization of criteria bobt can be seen in Picture 10.

			Kriteria		Bobot	
1	Per	galaman			50	
2	Per	didikan			30	
3	Usi				20	
				Jumlah	100	
		ritaria				
ormalisasi Bobot I mus Perhitungan : Bob					Robot Normaliant	
		Kriteria			Bobot Normalisasi 0.5	
mua Perhitungan : Bob NO	bot / Total Bobot M	Kriteria				
mus Perhitungan : Bol NO	bot / Total Bobot #	Kriteria			0.5	

Picture 10. Display Criteria Weights and Weight Normalization. Criteria

3. Utility Value Display of Sub Criteria The utility value display of the sub criteria can be seen in Picture 11.

	Pengalaman		• 100 • 88 • 48
	Problem	 Brate 1 / Diplome 4 Diplome 8 SMC/SMA 	* 10 * 8 * 4
1	24	= 20-05 Tahun = 20-08 Tahun = 20-08 Tahun = 12-05 Tahun	· 10 · 10 · 10 · 10

Picture 11. Display Utility Value of Sub Criteria

4. Display the Utility Value of Each Alternative The utility value display for each alternative can be seen in Picture 12.

	x(Couti-Cmin)/(Cmax-Cmin)*% - Cmax : milai kriteri - Cmin : milai kriteri - Cout i : milai kriteri	a maksimal a minimal ria ke-i	
Nur	Writeria	Sub Kriteria	Minul Utility
1	Pengalaman	• >= 1 Tahun	0.000000000007
2	Pendidikan	Diploma 3	0.000000000007
a	Unia	 29-31 Tahun 	0.3333333333333
lai ARhir :			
ility u	sia)	ty Pengalaman) + (Bobot Pendidikan × Bobot nil 000000000007) + (0.2 × 0.535353535355355) = 0.4	lai Utility Pendidikan) + (Bobet Usia x Bobet ni
Pandi	00000000000000000000000000000000000000	000000000007) + (0.2 x 0.335333333333333) = 0.1	0
NO	Rriberta	State Kristeria	Nital Utility
1	Pengalaman	 >= 1 Tahun 	0.000000000007
2	Pendidikan	Strata 1 / Diploma 4	1
2	Vale	 20-25 Tahun 	
	U	- 2012 Timbr	
Robot Pe 111ty U	engalaman x Robot nilai Utili sia)	ty Pengalaman) + (Robot Pendidikan x Robot nil	lai Utility Pendidikan) + (Robot Usia x Robot ni
.5 × 0.	00000000000000000000000000000000000000	(0.2 × 1) = 0.03333333333333	
Hanna	Writtenia		
1	Pengalaman	Sub Kriteria	
			0.000000000000
2	Pendidikan	 Diploma 3 	0.000000000007
9	Unin	 26-28 Tahun 	0.666666666667
ai Ashir: Bobot Pe :111ty U		ty Pengalaman) + (Hobot Pendidikan x Robot nil	laí Utility Pendidikan) + (Robot Usia × Robot ni
1.5 × 0.1	00566666666667) + (0.3 × 0.66	0000666666667) + (0.2 × 0.000666666666667) = 0.4	0000000000007
Aldy			
NO	Kriteria	Bala Kritera	
1	Pengalaman	 Tidak Pernah 	D
2	Pendidikan	 SMK/SMA 	D
a	Unia	• 20-25 Tahun	1
lai Arthir: Bobot Pe 111ty U		ty Pengalaman) + (Bobot Pendidikan x Bobot nil	ial utility Pendidikan) + (Bobot Usia x Bobot ni
	$+ (0.3 \times 0) + (0.2 \times 1) = 0.$	2	
5iti Qom	Rriteria	Tuto Kriteria	Minal Utility
		1 Tahun	0.6666666666667
Siti Qom	Pengalaman		
Siti Qom	Pengalaman Pendidikan	• SMK/SMA	0
Siti Qom NO		SAK/SMA 20-25 Tahun	0

Picture 12. Display of Utility Value of Each Alternative.

Display of Decision Value and Results of Alternatives.

Display of the decision value and the results of the alternatives can be seen in Picture 13.

Derry, A. S., Harpad, B., & Yunita, Y. (2021). Employee Acceptance Decision Support System Using The Smart Method (Case Study on Association of The Indonesian Electrical and Mechanical Contractors Samarinda City). TEPIAN, 2(2). https://doi.org/10.51967/tepian.v2i2.357

ile Keputu	san:				
) N			Keterangan	
1.	0 s/c	0.49		Tidak Layak	
2.	0.50 s	/d 0.75	Patut Dipertimbangkan		
3. 0.76 s/d		s/d 1		Layak	
sil Perh	itungan Alternatif ::				
sil Perh	itungan Alternatif :: Nama		Nitai	Keterangan	
			Nasi 3333333333	Keterangan Layak	
No	Nama	0.8333			
No 1	Nama Pandi	0.8333	333333333	Layak	
No 1 2	Pandi Hanna	0.8333	3333333333	Layak Patut Dipertimbangkan	

Picture 13. Display of Decision Values and Results of Alternatives

G Calculation Report Page

The Calculation Report page is a display for admins to view and print value reports or calculation results using the SMART method. Can be seen in Picture 14

Perhitungan talon	Raryawan	Tutam		
		Thiam	Sector Contractor	Jan JAN, Walanson Kala Jan
 Perhitungan Palon	Raryawan	Istan		
 Perhitungan talon	Raryawan	Tataris	Particul	Rabarangan
 renhitungan Balan	Raryawan	Tatans	820044 01.000 01.000 01.000	Biankar will pank
 Perhitungan Palan 1 Panat 3 Panat	Raryawan	Tatans	800 at 0.000	Notice and the second s

Picture 14. Calculation Report page

H. Leadership Main Page

Main Admin page is the initial display when the leader logs in. The menu for the leader is the calculation report, which is used to view and print the value report or calculation result using the SMART method. Can be seen in Picture 15.

e	5pk smart asosiasi gaklimdo		
PIMPINAN	Dashboard / Akun		
MENU UTAMA	Akun Pioti Login User Pengaturan Akun		
	4,LOBN	۹ <mark>. Ubah Password</mark> Paseword Jama	
	pimpinan	Passer Lans Indu. Passer Lans Indu. Passer Baru Passer Baru Passer Baru Passer Baru Anta.	
		Konfirmaal Password Baru Konfirmaal Password Baru, Aoda,	

Picture 15. Main page of the leadership

V. CONCLUSSION

This employee recruitment decision support system is made using the programming languages PHP, CSS, HTML, Javascript, and MySQL as the database using flowchart and sitemap system development tools.

The design and manufacture of a Decision Support System for Employee Admission Using the Simple Multi Attribute Rating Technique method has been produced (Case Study of the Gaklimdo Association in Samarinda City. The employee recruitment decision support system fulfills the needs of the Gaklimdo Samarinda Association to assist in hiring employees according to the required criteria. Based on the conclusions that have been stated above, the authors provide the following suggestions. In further development, it is hoped that a decision support system will be made not only for hiring employees but can be continued with the selection of outstanding employees. It is hoped that this application will serve as an additional reference for students in the field of information systems. This Decision Support System can be developed using methods other than the SMART method so that it can be compared to get more effective results.

REFERENCES

- Arief, MR 2011. Dynamic Web Programming using PHP and MySQL. Cv Andi Offset. Yogyakarta.
- Chaffey, D. (2011). E-Business and E-Commerce Management: Strategy, Implementation, and Practice. Pearson Education.
- Ichwan, M., 2011. Database Programming Delphi 7 and MySQL, Bandung: Informatics.
- Jayan, 2010. CSS for the Layman, first edition. Maxicom., Palembang.
- Kadir, A. 2011, JQuery and PHP Smart Books, Yogyakarta: MediaKom.
- Ladjamudin, & Al-Bahra Bin, 2013. Analysis and Design of Information Systems. Yogyakarta: Graha Science.
- Madcoms, A. 2010. Adobe Dreamweaver CS5 with PHPMySQL Programming. Publisher. CV Andi Offset.
- Madcom, A. 2016. PHP and MySQL Programming For Beginners. Yogyakarta: CV Andi Offset.
- Mulyadi, 2010. Accounting Systems, 3rd Edition, 5th edition. Publisher Salemba Empat, Jakarta.
- Nawawi, 2011, Human Resource Management: Competitive Business Unzuk, Gajahmada University Press, Yogyakarta
- Novianti, D. 2016. Web-Based Decision Support System for Café Selection Using the SMART (Simple Multi-Attribute Rating Technique) Method. Samarinda: Mulawarman University.
- Pranatha, LA 2019. Decision Support System for Medical Personnel Admission Using the SMART Method (Case Study of Linggang Bigung Community Health Center). Samarinda: Widya Cipta Dharma College of Informatics and Computer Management.
- Prasetio, A. 2012. Smart Book of WEB Programming. Jakarta: Our Media.
- Pratama, 2014. Information Systems and Implementation, Bandung: Informatics Bandung.
- Pratiwi, H. 2016. Textbook of Decision Support Systems, deepublish: Yogyakarta.
- Purbadian, Y, 2016. Quick Tricks to Build Web-Based Applications with CodeIgniter Framework, Publisher Andi, Yogyakarta.
- Quadri, SMK, and Farooq, SU 2010. Software Testing-Goals, Principles, and Limitations. International Journal of Computer Application, 6 (9), 1.

Derry, A. S., Harpad, B., & Yunita , Y. (2021). Employee Acceptance Decision Support System Using The Smart Method (Case Study on Association of The Indonesian Electrical and Mechanical Contractors Samarinda City). TEPIAN, 2(2). https://doi.org/10.51967/tepian.v2i2.357

- Rosa, AS, and Saladin, M, 2014. Structural and Object-Oriented Software Engineering. Bandung: Informatics.
- Wibowo. 2011. Decision Support System Design, Depok, 2011.